# VFD 50 Series Variable Priority Flow Dividers.

**WEBTEC** 

Milwaukee, WI 53235, USA Tel: +1 (414) 769-6400 sales-us@webtec.com

St. Ives, Cambs. PE27 3LZ, UK
Tel: +44 (0) 1480 397 400
sales-uk@webtec.com

www.webtec.com

**Priority Type Flow Dividers** split a single input flow into a 'Priority' (regulated) flow and a 'By-Pass' (excess) flow which can be returned directly to the oil reservoir or used to power a second system. In many instances this dispenses with the need for another pump to operate a second system.

# **Specifications**

Maximum Pressure: 420 bar (working)

**Total Flow Capacity:** 50 lpm

Regulated Flow Capacity: See Table 1, ordering codes

Porting:

See Table 2, ordering codes

Material:

Steel components in cast SG Iron body: aluminium knob.

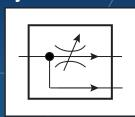
Weight: 0.75 kg

Mounting:

2 Bolt - BSPP or NPTF Ported

3 Bolt - Manifold

# **Symbol**





# **Features**

- Clearly marked handdial permits fast visual adjustments to predetermined 'Priority' flow and fast easy adjustment of 'Priority' circuit to meet varying requirements.
- Pressure compensated permitting both 'Priority and 'By-Pass' flows to be used simultaneously at varying pressures without effecting the Priority flow rate.



Certificate No.8242

Regulated Flow Capacity (Table 1)

Porting (Table 2)

Table 1: Regulated Flow

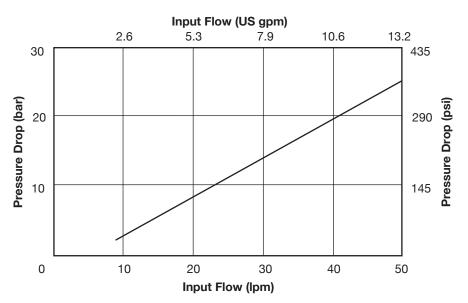
Code	Regulated Flow
05	0 - 5 lpm
10	0 - 10 lpm
15	0 - 15 lpm
30	0 - 30 lpm

Table 2: Porting\*

Code	Port Type
Т	<sup>3</sup> / <sub>8</sub> " BSPP x 3 Ports
М	Manifold Mounted
Α	3/8" NPTF x 3 Ports

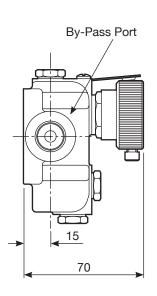
# **Typical Pressure Drop VFD 50 Series**

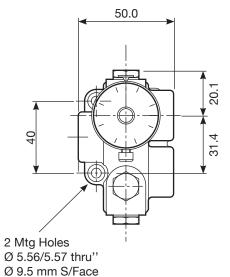
Curve established using hydraulic mineral oil ISO 32 with viscosity of 21 centistokes at 50°C

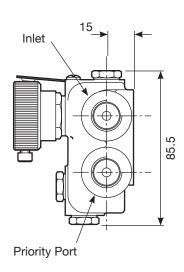


### Installation details

Dimensions in millimetres







<sup>\*</sup> Other threads available to special order.